POINT OF SALES STSTEM

POS solutions integrate and automate your retail operations – from the Point of Sale to the back office and up and down your supply chain, we turns your business into an efficient, smoothly running operation that can recognize and adapt quickly to change.

When selecting a point of sale (POS) solution, users have a choice between standalone solutions and integrated solutions. They should first evaluate core and non-core components of POS systems, and assess the strengths and weaknesses of best-ofbreed and integrated approaches

We offer two different points of sales system.

- POS (stand alone)
- POS (Integrated with inventory and ledgers)

POS System (Stand Alone)

A point of sale (POS) system helps retailers automate transactions. POS solutions are used in retail stores where sales associates must enter sales, purchase etc.

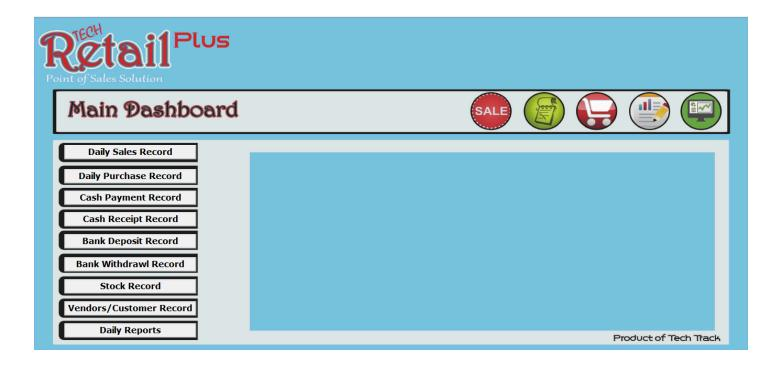
The point of sale screen has the following features:

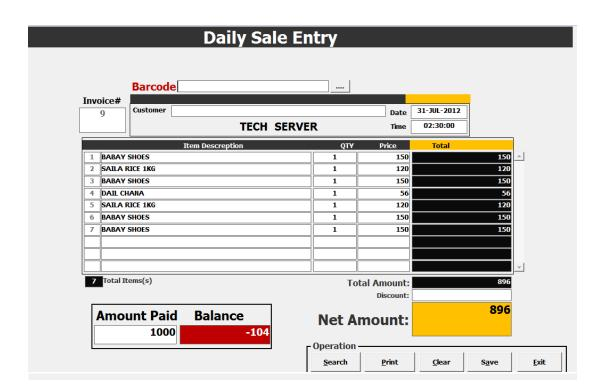
- Easy to learn You do not have to send your staff out for expensive training.
- Easy to use Requires minimum keystrokes and the often mouse is required (but you can use it if you want).
- Flexible Handles any combination of discounts, credits and sale specials in one easy transaction.
- Rewarding Can Helps your staff to practice suggestion selling and tracks their sales commissions.
- Accommodating If something is not in stock you can send a customer order to the purchase order system.
- o **Secure** You control who can see the profit margins and stock counts.
- Versatile Prints sales slips, etc.
- Up To Date Works with all the current retail devices including bar code, thermal printer and runs on any network

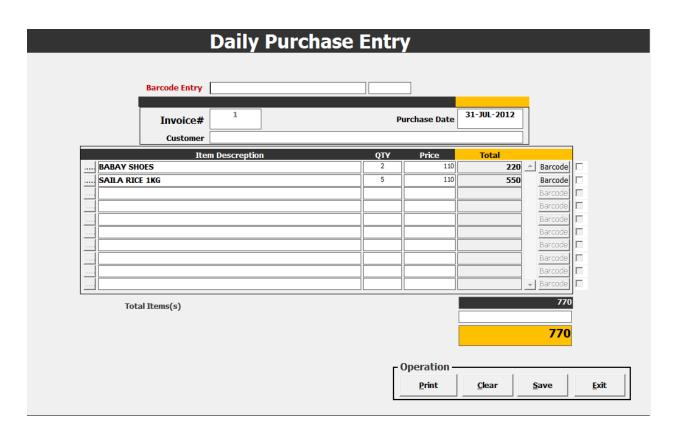
The point of sale has following modules:

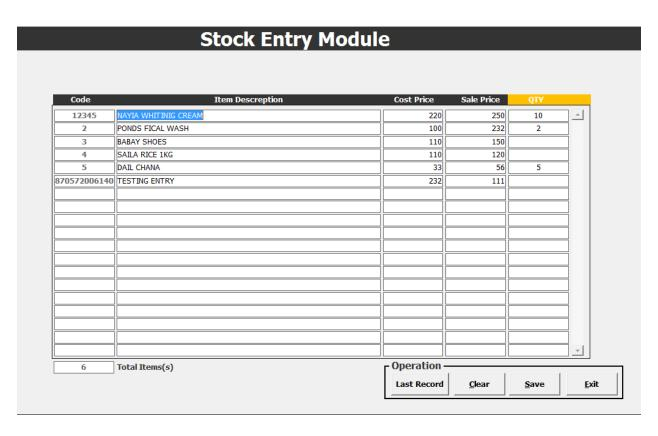
- Daily Sales Record
- Daily Purchase Record
- Daily Expense
- Stock Record
- Barcode Prints
- Different Sales report including daily sales, monthly sales, summary, stock position, purchase detail, expenses, profit & loss print and barcode sticker printing.
- Catalogue style output with product description, stock numbers, and prices.
- Export of sales data to a spreadsheet program for further analysis

Snapshots of POS (Main Dashboard of POS)










These are some basic reports other different reports are also available. **Barcode Sticker Printing**



Counter wise Sales Report

870572006140

870572006140

Charsada Mega Mart From Date: 11-DEC-11 To Date: 11-DEC-13

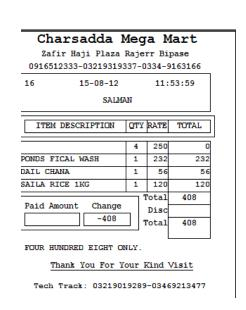
870572006140

Daily Sales Detail Report

nvoice Date		Counter	Invoice No	Discount	Invoice Total
31-JUL-12	TECH SERVER		1		63
	_		3		25
			4		45
			5		15
			. 6		. 15
			7		27
			8		2,07
			9		89
			10		
			-		4,86
			2		-
			1		
					4,86
13-AUG-12	SALMAN		11		67
					67
					67
15-AUG-12	SALMAN		16		40
					40
					40
20-NOV-13	AQEEL-PC		17		11
			. 18		. 15
					26
					26
					6,20

Invoice (Print from Thermal Printer)

870572006140



Profit & Loss Report

Charsada Mega Mart

Profit & Loss Statement

From Date 11-DEC-11 To Date 11-DEC-13

Descreption	Amount
COST OF GOOD SOLD	4,468
TOTAL SALE	6,205
NET PROFIT/LOSS	1,737
GROSS PROFIT/LOSS	1,737

Sales Summary Report

Charsada Mega Mart From Date: 11-DEC-11 To Date: 11-DEC-13

Daily Sales Summery Report

Invoice Date	Discount	Invoice Total
31-JUL-12	0	4,866
13-AUG-12	0	670
15-AUG-12	0	408
20-NOV-13	0	261
Total:	0	6,205

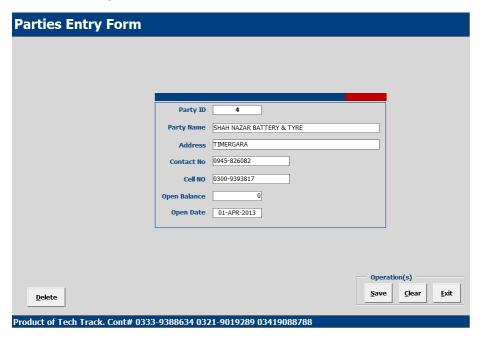
POS System (Integrated Inventory System)

Integrated point of sale (POS) system helps retailers automate transactions. POS solutions are used in retail stores where sales associates must enter sales, purchase cash payment, receipts, expenses, banks, ledger etc.

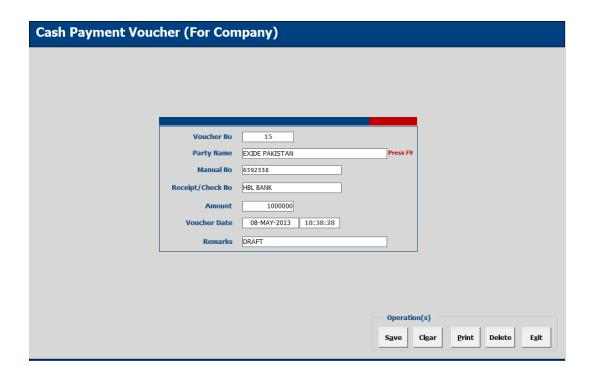
Main Modules of POS (Integrated Solution) Integrated with barcode and thermal printer

- Daily Sales
- Daily Purchase
- Cash Payment
- Cash Receipt
- Bank Deposit
- Bank Withdraw
- Sales Return
- Purchase Return
- Expenses
- Parties Ledger,
- Bank Ledger
- Stock Register
- Etc.

Dashboard, sales and purchase forms are same as described other forms are



Cash Payment/ Receipt



Others Reports

Stock Report

Parties Summary Report

Catagoery Name	Stock Name	Open QTY	Purchase	Purchase Return	Sale	Sale Return	Close QTY	Price	Total
ACID	JAAR	100	0	0	10	0	90		1
	MIXER ACID	10	0	0	6	0	4		
	ACID	42	0	0	0	0	42	755	31,71
BATTERY WATER	DISTY WATER	76	0	0	6	0	70		
EXIDE	NS65	93	0	0	31	0	62	4,100	254,19
	N70	8	55	0	46	0	17	3,806	64,69
	N80	44	10	0	39	0	15	4,351	65,26
	NS85	61	0	0	39	0	22	4,972	109,38
	N88	234	80	0	117	0	197	4,569	900,05
	N96Z	131	205	0	142	0	194	5,234	1,015,38
	EX100	317	275	0	578	0	14	5,943	83,19
	6X120	39	105	0	99	0	45	6,968	313,54
	N125	0	0	0	0	0	0	7,368	
	N130	52	50	0	101	0	1	7,666	7,66
	N135	8	25	0	33	0	0	7,916	
	N165	73	250	0	310	0	13	9,072	117,93
	N180	0	5	0	5	0	0	9,628	
	NP185	3	10	0	13	0	0	9,328	
	N190	5	75	0	76	0	4	11,253	45,01
	NS 200 PLUS	4	125	0	126	0	3	12,779	38,33
	NP 210	8	65	0	72	0	1	12.736	12.73

Haji Mukhtair Autos

Party Summery Report

Party Name	Receiveable	Payable		
IMRAN BATTERY & TYRE	24,685	0		
PESHAWARI BATTERY SERVICE	30,195	0		
SULTAN ZAIB BATTERY SERVICE	0	0		
ADNAN BATTERY TYRE	35,400	0		
ABDUL UR REHMAN BATTERY SERVICE	90,195	0		
NISAR AUTO ELECTRICATION	81,085	0		
ZAIB BATTERY CENTER	25,595	0		
GUL MUHAMMAD AUTO STORE	7,520	0		
ASGHAR BATTERY & SERVICE	1,035	0		
MAQSOOD GUL AUTOS GHARM CHASHMA CHATRAL	0	0		
SHERAAZ BATTERY & TYRE	24,550	0		
SAJJAD AUTO STORE	217,015	0		
HIDAYAT & COMPANY	58,060	0		
KARACHI AUTO STORE	9,945	0		
ABDUL KABEER BATTERY SERVICE PASHT BAJAWAR	25,400	0		
MADINA AUTO STORE	64,750	0		
BACHA AUTOS	10,900	0		
GUL MUNIR BATTERY & SOLAR	98,600	0		
ANWAR BATTERY SERVICE INAT KALAY BAJAWAR	0	0		
FAZOOL ITEMS	0	-3,360,830		

And many others reports are available.